## Home

Validate

	General information about company
Scrip code	
NSE Symbol	
MSEI Symbol	
ISIN	
Name of the company	
Whether company is SME	
Class of Security	
Type of report	
Quarter Ended / Half year ended/Date o	f Report (For Prelisting / Allotment)
Date of allotment / extinguishment (in c	ase Capital Restructuring selected) / Listing Date
Shareholding pattern filed under	
Whether the listed entity is Public Secto	r Undertaking (PSU)?

539900
NA
DIDL
INE642P01019
Dalmia Industrial Development Ltd
No
Equity Shares
Quarterly
31-03-2023
Regulation 31 (1) (b)
No

Home Validate

Sr. No.	Particular
1	Whether the Listed Entity has issued any partly paid up shares?
2	Whether the Listed Entity has issued any Convertible Securities ?
3	Whether the Listed Entity has issued any Warrants?
4	Whether the Listed Entity has any shares against which depository receipts are issued?
5	Whether the Listed Entity has any shares in locked-in?
6	Whether any shares held by promoters are pledge or otherwise encumbered?
7	Whether company has equity shares with differential voting rights?
8	Whether the listed entity has any significant beneficial owner?

Yes/No	Promoter and Promoter Group	Public shareholder	Non Promoter- Non Public
No	No	No	No
No	No	No	No
No	No	No	No
No	No	No	No
No	No	No	No
No	No		
No	No	No	No
No			

Home

Table I -	Table I - Summary Statement holding of specified securities				
Note :	Data will be automatically populated from	m shareholding pa			
Categor y (I)	Category of shareholder (II)	Nos. Of shareholders (III)			
(A)	Promoter & Promoter Group	1			
(B)	Public	631			
(C)	Non Promoter- Non Public				
(C1)	Shares underlying DRs				
(C2)	Shares held by Employee Trusts				
	Total	632			

ttern sheet - Data Entry Res	stricted in this shee	et	
No. of fully paid up equity shares held (IV)	No. Of Partly paid- up equity shares held (V)	No. Of shares underlying Depository Receipts (VI)	Total nos. shares held (VII) = (IV)+(V)+ (VI)
39500			39500
20208000			20208000
20247500			20247500

Chanchalding as a 0(	Number of Voting Rightsheld in each class ofsecurities(IX)			
Shareholding as a % of total no. of		No of Voting (XIV) Righ	its	
shares (calculated as per SCRR, 1957) (VIII) As a % of (A+B+C2)	Class eg: X	Class eg:y	Total	
0.20	39,500.00		39500.00	
99.80	20208000.00		20208000.00	
100	20247500.00		20247500.00	

Total as a % of (A+B+C)	No. Of Shares Underlying Outstanding convertible securities (X)	No. of Shares Underlying Outstanding Warrants (Xi)	No. Of Shares Underlying Outstanding convertible securities and No. Of Warrants (Xi) (a)
0.20			
99.80			
100.00			

Shareholding , as a % assuming full conversion of convertible securities ( as a	Number of Locked in shares (XII)		Number of Shares pledged or otherwise encumbered (XIII)	
percentage of diluted share capital) (XI)= (VII)+(X) As a % of (A+B+C2)	No. (a)	As a % of total Shares held (b)	No. (a)	As a % of total Shares held (b)
0.20				
99.80				
100				

	Sub	o-categorization of sha	ares
Number of equity	Shareh	nolding (No. of shares)	under
shares held in dematerialized form (XIV)	Sub-category (i)	Sub-category (ii)	Sub-category (iii)
39500			
20164015	0	0	0
20203515	0	0	0


	Home	Validate		
Sr.		Category 8 of th Sharehc (I)	ne	Nos. Of shareholders (III)
Α	Table II - State	ement showir	ng shareholding pattern of	f the Promoter and Pror
(1)	Indian			
(a)	Individuals/H	indu undivided	<u>Family</u>	1
(b)	Central Gove	ernment/ State	Government(s)	
(c)	Financial Inst	titutions/ Banks		
(d)	Any Other (sp	<u>pecify)</u>		
			Sub-Total (A)(1)	1
(2)	Foreign			
(a)	<u>Individuals (N</u> Individuals)	lonResident Ind	lividuals/ Foreign_	
(b)	<u>Government</u>	Government		
(c)	Institutions			
(d)	Foreign Portfolio Investor			
(e)	Any Other (sp	<u>pecify)</u>		
			Sub-Total (A)(2)	
	Total Share	eholding of Pro	moter and Promoter Group (A)=(A)(1)+(A)(2)	1
	Details of Sha	ires which rema	ain unclaimed for Promoter 8	& Promoter Group
В	Table III - Stat of the Public		ng shareholding pattern	Note : Kindly show deta
(1)	Institutions (De	omestic)		
(a)	Mutual Funds	5		
(b)	Venture Capit	tal Funds		
(c)	Alternate Inv	<u>estment Funds</u>		
(d)	<u>Banks</u>			
(e)	Insurance Co	mpanies		

(f)	Provident Funds/ Pension Funds	
(g)	Asset reconstruction companies	
(h)	Sovereign Wealth Funds	
(i)	NBFCs registered with RBI	
(j)	Other Financial Institutions	
(k)	Any Other (specify)	
	Sub-Total (B)(1)	
(2)	Institutions (Foreign)	
(a)	Foreign Direct Investment	
(b)	Foreign Venture Capital Investors	
(c)	Sovereign Wealth Funds	
(d)	Foreign Portfolio Investors Category I	
(e)	Foreign Portfolio Investors Category II	
(f)	Overseas Depositories (holding DRs) (balancing figure)	
(g)	Any Other (specify)	
	Sub-Total (B)(2)	
(3)	Central Government / State Government(s)	
(a)	Central Government / President of India	
(b)	State Government / Governor	
(c)	Shareholding by Companies or Bodies Corporate where	
	Central / State Government is a promoter	
(4)	Sub-Total (B)(3)	
(4)	Non-institutions	
(a)	Associate companies / Subsidiaries	
(b)	Directors and their relatives (excluding independent directors and nominee directors)	
(c)	Key Managerial Personnel	
(d)	Relatives of promoters (other than 'immediate	

(e)	<u>Trusts where any person belonging to 'Promoter and</u> <u>Promoter Group' category is 'trustee', 'beneficiary', or</u> <u>'author of the trust'</u>	
(f)	Investor Education and Protection Fund (IEPF)	
(g)	Resident Individuals holding nominal share capital up to Rs. 2 lakhs	548
(h)	Resident Individuals holding nominal share capital in <u>excess of Rs. 2 lakhs</u>	27
(i)	Non Resident Indians (NRIs)	1
(j)	Foreign Nationals	
(k)	Foreign Companies	
(I)	Bodies Corporate	42
(m)	Any Other (specify)	13
	Sub-Total (B)(4)	631
	Total Public Shareholding (B)=(B)(1)+(B)(2)+(B)(3)+(B)(4)	631
	Details of the shareholders acting as persons in Concert f	or Public

Details of Shares which remain unclaimed for Public

с	Table IV - Statement showing shareholding pattern o	of the Non Promoter- No
(1)	Custodian/DR Holder - Name of DR Holders (If Available)	
(2)	Employee Benefit Trust / Employee Welfare Trust under SEBI (Share Based Employee Benefits and Sweat Equity) Regulations, 2021	
	Total NonPromoter- Non Public Shareholding (C)= (C)(1)+(C)(2)	
	Total ( A+B+C2 )	632
	Total (A+B+C )	632



No. of fully paid up equity shares held (IV)	No. Of Partly paid-up equity shares held (V)	No. Of shares underlying Depository Receipts (VI)	Total nos. shares held (VII) = (IV)+(V)+ (VI)
noter Group			
39500			39500
39500			39500
39500			39500

## ails of shareholders having more than one percentage of total no of shares. Please refer softwa


195659		195659
7276968		7276968
1000		1000
12268922		12268922
465451	 	465451
20208000		20208000
20208000		20208000

on Public shareholder		
20247500		20247500
20247500		20247500

Disclosure of notes on sl

Disclosure of notes in case of promoter holiding in dematerialsed form is less t

Disclosure of notes in case of public share holding is less

Disclosure of notes on shareholding pattern for company r

	Nu	mber of Voting Rights held	in each class of securities(
Shareholding as a % of		No of Voting (XIV)Rights	
total no. of shares (calculated as per SCRR, 1957) (VIII) As a % of (A+B+C2)	Class eg: X	Class eg:y	Total

0.20	39500.00	39500
0.20	39500.00	39500

0.20	39500.00	39500

are manual.		


0.97	195659	195659
35.94	7276968	7276968
0.00	1000	1000
0.00	1000	1000
60.59	12268922	12268922
2.30	465451	465451
99.80		20208000
99.80	20208000	20208000

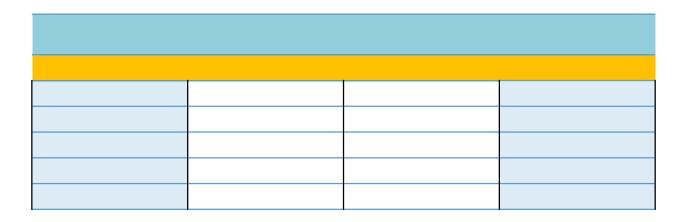
100.00	20247500.00	20247500
100.00	20247500.00	20247500

hareholding pattern	Add Notes	
han 100 percentage	Add Notes	
than 25 percentage	Add Notes	
emarks explanatory	Add Notes	

IX) Total as a % of Total Voting rights	No. Of Shares Underlying Outstanding convertible securities (X)	No. of Shares Underlying Outstanding Warrants (Xi)	No. Of Shares Underlying Outstanding convertible securities and No. Of Warrants (Xi) (a)
0.20			

0.20		


0.20		



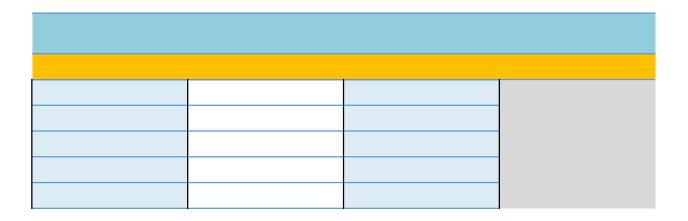
•	

0.97		
35.94		
0.00		
60.59		
2.30		
99.80		
99.80		

100.00		
100.00		




Shareholding , as a %	Number of Locked in shares (XII)		Number of Shares pl encum (XI
assuming full conversion of convertible securities ( as a percentage of diluted share capital) (XI)= (VII)+(X) As a % of (A+B+C2)	No. (a)	As a % of total Shares held (b)	No. (a)
0.20			
0.20			
0.20			
0.20			



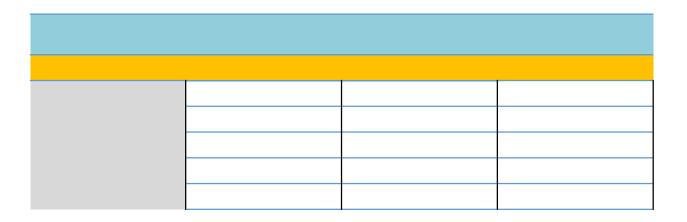
	-

0.97		
35.94		
0.00		
60.59		
2.30 99.80		
99.80		

100.00		
100.00		
100.00		




ledged or otherwise		S	ub-categorization of share
ibered III)		Shar	reholding (No. of shares) ui
As a % of total Shares held (b)	Number of equity shares held in dematerialized form (XIV)	Sub-category (i)	Sub-category (ii)
	39500		
	39500		
	20500		
	39500		





	l	L
		•


152249	0	0
152245	0	0
7276060	0	
7276968	0	0
1000	0	0
12268347	0	0
465451	0	0
20164015	0	0
20164015	0	0


20203515	0	0
20203515	0	0











Home

Validate

Table VI - Statement showing foreign owr
Particular
As on shareholding date
As on the end of previous 1st quarter
As on the end of previous 2nd quarter
As on the end of previous 3rd quarter
As on the end of previous 4th quarter
Notes :-

1) "Approved Limits (%)" means the limit approved by Board of Directors / shareholders Board approved limit, provide details of sectoral / statutory cap prescribed by Governme 2) Details of Foreign ownership includes foreign ownership / investments as specified in F debt Instruments) Rules, 2019, made under the Foreign Exchange Management Act, 1999

ership limits		
Approved limits (%)	Limits utilized (%)	
0.00	0.00	
0.00	0.00	
0.00	0.00	
0.00	0.00	
0.00	0.00	

of the Listed entity. In case the listed entity has no ent / Regulatory Authorities

Rule 2(s) of the Foreign Exchange Management (Non- ).